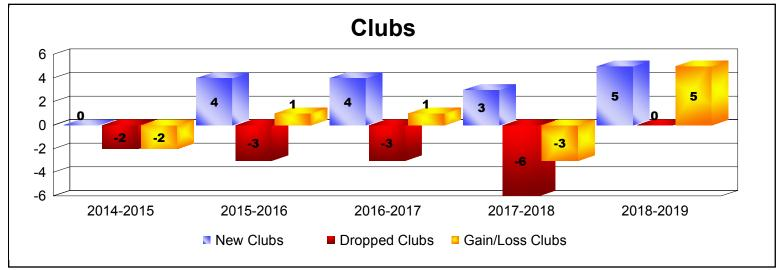
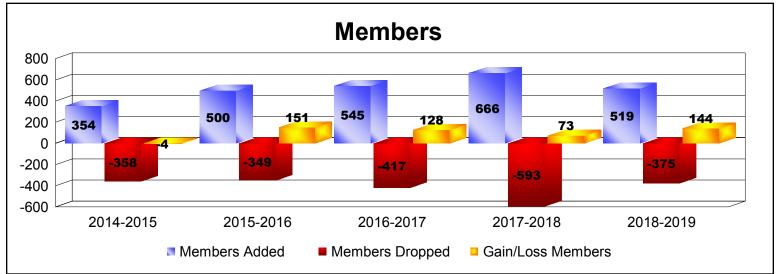
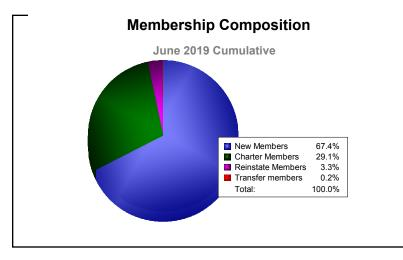
District 317 B

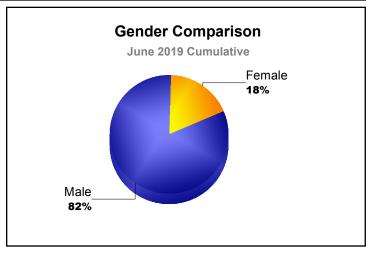
As of June 2019 Cumulative

Year	New Clubs	Dropped Clubs	Gain/ Loss Clubs	New Members	Charter Members	Reinstate Members	Transfer Members	Total Member Added	Total Members Dropped	Gain/ Loss Members
2014-2015	0	-2	-2	297	15	39	3	354	-358	-4
2015-2016	4	-3	1	323	159	13	5	500	-349	151
2016-2017	4	-3	1	381	102	52	10	545	-417	128
2017-2018	3	-6	-3	451	92	120	3	666	-593	73
2018-2019	5	0	5	350	151	17	1	519	-375	144
Average	3	-3	0	360	104	48	4	517	-418	98









MBR0065 Page 1 of 1 10/3/2019 3:09:57PM